
Preparing for Social Work Interviews: A Comprehensive Guide



Social work is a rewarding and challenging field that offers opportunities to make a real difference in the lives of others. As you embark on your job search, it's important to be well-prepared for social work interviews. This

comprehensive guide will provide you with everything you need to know to succeed in your interviews and land your dream job.



How Ways To Ace Your Social Work Job Interview:
Complete Guide That Will Help You Get Hired: What To
Expect In A Social Work Interview by Gregory Brickner

★★★★★ 5 out of 5

Language : English

File size : 6101 KB

Text-to-Speech : Enabled

Screen Reader : Supported

Enhanced typesetting: Enabled

Print length : 72 pages

Lending : Enabled



Common Interview Questions

- 1. Tell me about yourself. This is a common icebreaker question that gives you an opportunity to introduce yourself and highlight your relevant skills and experiences. In your answer, be sure to focus on your qualifications as a social worker, including your education, training, and experience working with diverse populations.
- 2. Why are you interested in this position? This question allows you to demonstrate your knowledge of the organization and its mission. In your answer, be sure to explain why you are passionate about the organization's work and how your skills and experiences align with the position's requirements.

- 3. What are your strengths as a social worker? This question gives you an opportunity to highlight your key strengths and how they can benefit the organization. In your answer, be sure to focus on strengths that are relevant to the position, such as your ability to build relationships, your clinical skills, or your experience working with a specific population.
- **4. What are your weaknesses as a social worker?** This question can be tricky, but it's important to answer it honestly and thoughtfully. In your answer, be sure to focus on a weakness that is not essential to the job and that you are working to improve.
- **5. What are your salary expectations?** This question can be difficult to answer, but it's important to do your research and be prepared to negotiate. In your answer, be sure to state your salary expectations in a range rather than a single number.

Tips for Answering Interview Questions

- **1. Be prepared.** The more prepared you are for your interviews, the more confident and successful you will be. Take the time to research the organization, the position, and the common interview questions.
- **2. Be yourself.**It's important to be genuine and authentic in your interviews. Don't try to be someone you're not, because the interviewers will be able to tell.
- **3. Be passionate.** Social work is a demanding field, so it's important to be passionate about the work you do. Let the interviewers see your passion for social work and how you are committed to making a difference in the lives of others.

- **4. Be confident.**Confidence is key in interviews. Believe in yourself and your abilities, and let the interviewers see that you are confident in your ability to do the job.
- **5. Be professional.** First impressions matter, so be sure to dress professionally and arrive on time for your interviews. Be polite and respectful to the interviewers, and maintain a positive attitude throughout the interview process.


Additional Tips for Success

- **1. Network.** Networking is a great way to learn about job openings and get your foot in the door. Attend industry events, join social work organizations, and connect with people on LinkedIn.
- 2. Tailor your resume and cover letter. For each interview, tailor your resume and cover letter to the specific position and organization. Highlight your skills and experiences that are most relevant to the job, and be sure to explain how you can contribute to the organization's mission.
- **3. Practice.**The more you practice your interview skills, the more confident and successful you will be. Practice answering common interview questions with a friend or family member, or record yourself and review your performance.
- **4. Follow up.** After each interview, send a thank-you note to the interviewers. In your note, thank them for their time and reiterate your interest in the position.

Preparing for social work interviews can be daunting, but by following the tips in this guide, you can increase your chances of success. Be prepared, be yourself, be passionate, be confident, and be professional. With the right preparation, you can land your dream job and make a real difference in the lives of others.

Author Bio:

[Your Name] is a social worker with over 10 years of experience in the field. She has worked with a variety of populations, including children, families, and the elderly. She is passionate about helping others and making a difference in the world.



How Ways To Ace Your Social Work Job Interview:
Complete Guide That Will Help You Get Hired: What To
Expect In A Social Work Interview by Gregory Brickner

★★★★★ 5 out of 5

Language : English

File size : 6101 KB

Text-to-Speech : Enabled

Screen Reader : Supported

Enhanced typesetting : Enabled

Print length : 72 pages


Lending : Enabled





Unveiling the Secret Spitfires: Britain's Hidden Civilian Army

: The Untold Story of Britain's Spitfires In the annals of World War II, the legendary Spitfire fighter aircraft stands as an enduring symbol of British resilience and...



Living With Schizophrenia: A Father and Son's Journey

Schizophrenia is a serious mental illness that affects millions of people worldwide. It can cause a variety of symptoms, including hallucinations, delusions,...